ST. MARY HYDE PARK

December 2022

As chairman of the Stewardship Commission, it is my responsibility to provide you with a brief update on our parish financial situation for the fiscal year 2021-22. The parish fiscal year begins July 1.

The Financial Highlights for the Fiscal Year are shown on page 2 of the report. We ended the fiscal year with a surplus of \$253,592. This was due primarily to bequests, grants and residual Covid funding.

The detailed report can be seen on pages 3 through 11.

On page 3, you can see a graph of the average weekly contributions across the parish. This will give you an idea of how your average weekly contribution compares to others in the parish. Note that 36% of contributing parishioners are giving \$5 or less per week. The 21% of contributing parishioners giving \$26 or more per week account for 72% of total weekly giving.

Electronic giving is a big advantage to help us stay on budget by ensuring your donations when you are on vacation or away from home. It is also a safe non-contact process. Sign up for electronic giving on smchp.com.

If you have any comments, suggestions, or questions, feel free to contact me or any of the Stewardship Commission members.

Thank you for helping to make our St. Mary Parish a strong viable Catholic community.

We thank God for His many blessings.

Art Thompson Stewardship Commission Chairman

Highlights for the 2021-2022 Fiscal Year

Total revenues exceeded the previous fiscal year revenues by 17.6%

- Church revenues exceeded the previous year by 29.7%
- School revenues exceeded the previous year by 10.2%

Total expenses exceeded the previous fiscal year by 7.1%.

- Church expenses were less than the previous year by 3.0%
- School expenses exceeded the previous year by 12.2%

We ended the year with a **Surplus of \$253,592.** This was primarily due to bequests, grants and residual Covid funding. The surplus was a one-of-a-kind windfall, and we want parishioners to realize that we cannot count on this happening again.

Total annual offerings exceeded the previous fiscal year by 4.5%

- Weekly Offerings only increased 0.6% over the previous year
- Christmas and Easter Offerings Increased 56%
- Total Offerings increased 4.5%

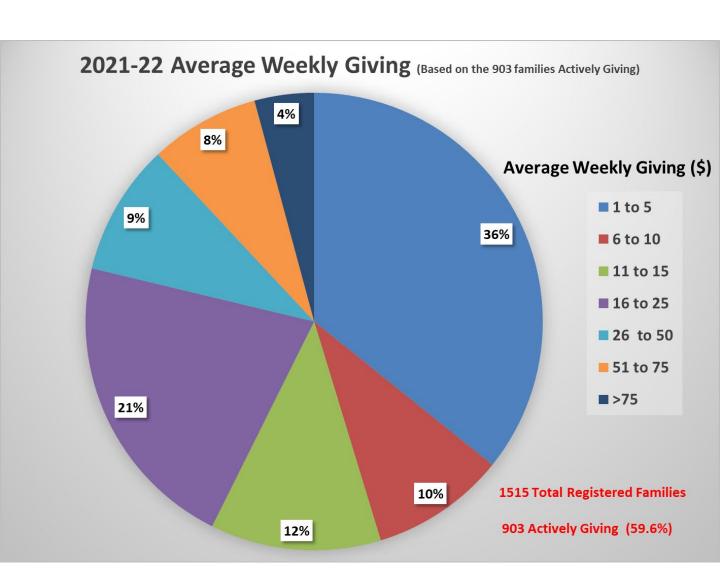
We will need to increase the weekly offerings if we want to continue providing all the services to the Parish, that we have become accustomed to.

Total parish families increased from 1402 to 1515, an increase of 8.1%

Of these, only 59.6% are actively giving

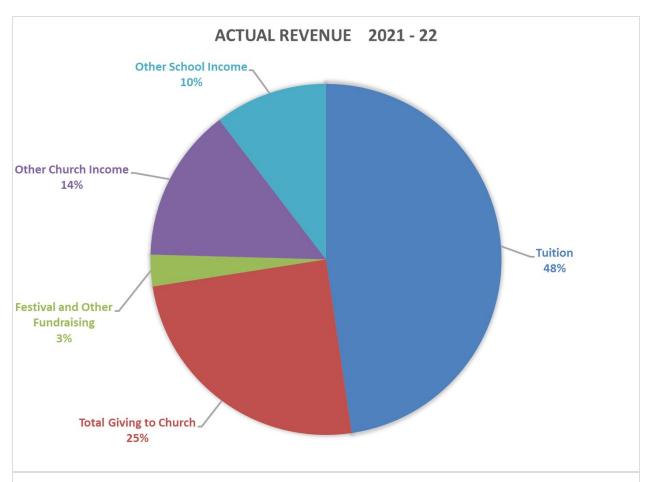
School enrollment increased by 3.0%

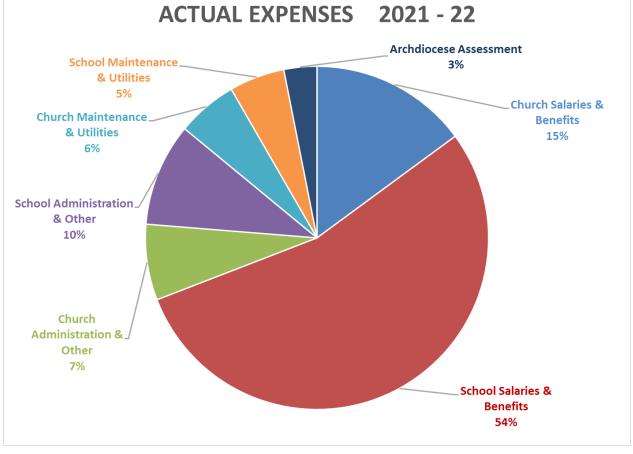
The pages that follow show details for these highlights.

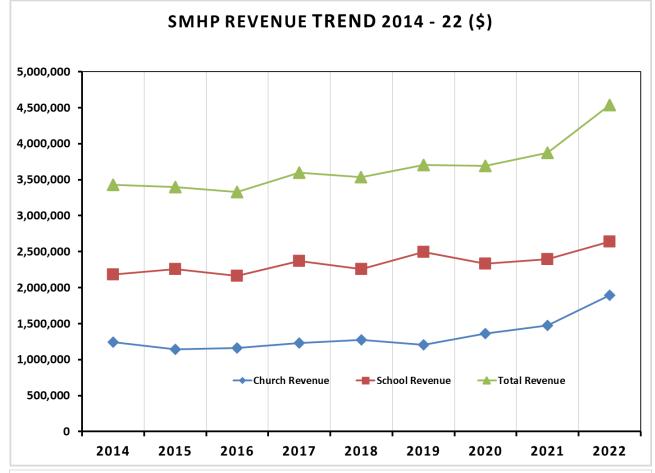


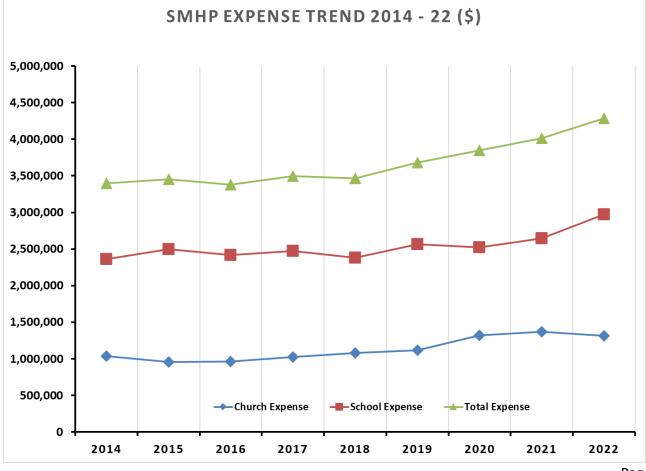
The 21% of parishioners giving \$26 or more per week accounted for 72% of total weekly giving.

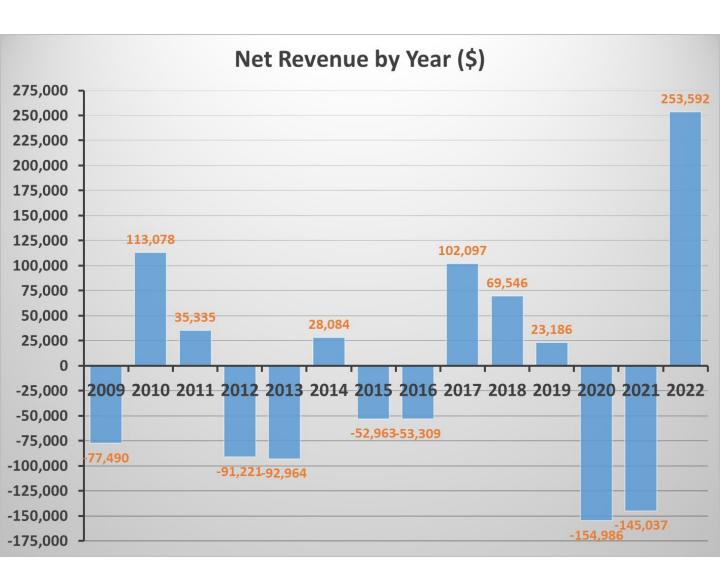
The 36% of parishioners giving \$1 to 5 per week accounted for 3% of total weekly giving.



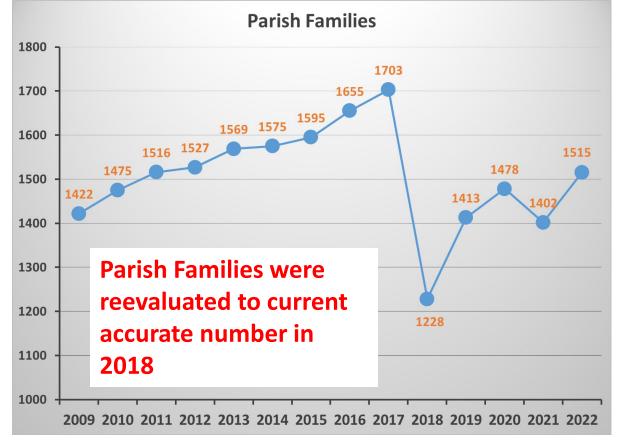




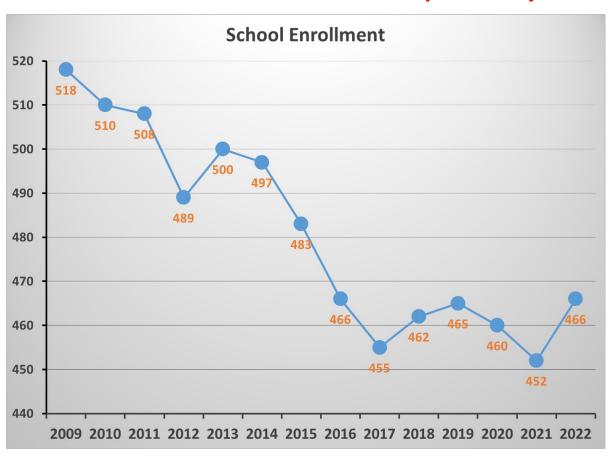




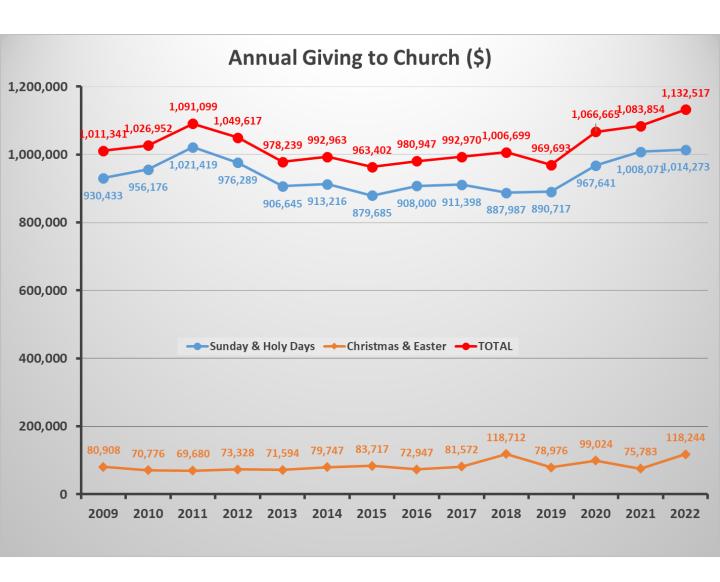
In 2020-21 we had a surplus of \$253,592 which was primarily due to bequests, grants and residual Covid funding



Parish Families increased 8.1% over previous year



School Enrollment increased 3% from previous year



In 2020-21, Weekly Offerings increased 0.6% over the previous year, Christmas and Easter Offerings Increased 56% and Total Offerings increased 4.5%

Services Provided July 1, 2021-June 30, 2022

	Sunday Celebrations	
1515	Masses (total)	364
5368	Sundays 156	
903	Weekdays 208	
	Sunday Mass Attendance (October Count):	640
290		
466	Sunday collections (average)	
	Exluding Christmas & Easter	\$19,505
35	Including Christmas & Easter	\$21,779
63		
	Sacramental Celebrations	
	Baptism of children	127
	Adult Baptisms	1
	Baptized adults received into the Church	2
5		
	First Communicants	78
26		
	Confirmations	52
11	Marriages	12
3	Children Receving First Penance	78
2		
	Funerals	13
3	EPIC (A Fellowship Group for Age 65+ Parishioners)	
	Meetings	8
	Average Attendance	25 to 30
	5368 903 290 466 35 63 5 26	1515 5368 903 Sundays 156 Weekdays 208 Sunday Mass Attendance (October Count): Sunday collections (average) Exluding Christmas & Easter Including Christmas & Easter Including Christmas & Easter Sacramental Celebrations Baptism of children Adult Baptisms Baptized adults received into the Church First Communicants Confirmations Marriages Children Receving First Penance Funerals EPIC (A Fellowship Group for Age 65+ Parishioners)

E-Contributions

Please check out all the details on our website www.smchp.com

Current Stewardship Commission Members

Tom Bosco, Abigail Isbell, Linda Klump, Katherine Mulligan, Clint Reese, Art Thompson, Chris Zimmer

St. Mary Parish Financial Statement Summary 2021-2022

				ACTUALS		22-23			
	ACTUALS	BUDGET	ACTUALS	Variance	BUDGET	BUDGET			
	ACTUALS	BODGET	ACTUALS	to		Variance to			
				BUDGET		21-22			
	2020-21	2021-22	2021-22	2021-22	2022-23	ACTUALS			
CHURCH REVENUES									
Christmas	64,123	55,000	98,298	43,298	55,000	(43,298)			
Easter	11,660	21,000	19,946	(1,054)	20,000	54			
Sundays and Holy Days	1,008,071	994,000	1,014,273	20,273	975,000	(39,273)			
Bequests	14,005	0	120,042	120,042	0	(120,042)			
Other Income	312,633	99,654	525,632	425,978	359,055	(166,577)			
Festival (NET)	32,204	79,680	87,161	7,481	80,000	(7,161)			
Other Fund Raising	29,821	24,200	31,332	7,132	28,070	(3,262)			
TOTAL CHURCH REVENUE	1,472,517	1,273,534	1,896,684	623,150	1,517,125	(379,559)			
SCHOOL REVENUE									
Tuition	2,053,321	2,103,700	2,169,993	66,293	2,422,675	252,682			
Other	344,911	355,401	472,834	117,433	437,938	(34,896)			
TOTAL SCHOOL REVENUE	2,398,232	2,459,101	2,642,827	183,726	2,860,613	217,786			
TOTAL REVENUE	3,870,749	3,732,635	4,539,511	806,876	4,377,738	(161,773)			
CHURCH EXPENSES									
Salaries & Benefits	606,430	667,963	641,025	(26,938)	664,484	23,459			
Maintenance and Utilities	162,406	160,593	245,089	84,496	233,574	(11,515)			
Adminstrative and Other	407,601	283,534	293,409	9,875	466,033	172,624			
Archdiocese Assessment	190,806	122,000	133,476	11,476	134,000	524			
TOTAL CHURCH EXPENSES	1,367,243	1,234,090	1,312,999	78,909	1,498,091	185,092			
SCHOOL EXPENSES									
Salaries & Benefits	2,038,052	2,201,169	2,331,429	130,260	2,317,484	(13,945)			
Maintenance and Utilities	242,323	178,975	224,385	45,410	243,539	19,154			
Administrative and Other	368,168	474,551	417,106	(57,445)	450,273	33,167			
TOTAL SCHOOL EXPENSES	2,648,543	2,854,695	2,972,920	118,225	3,011,296	38,376			
TOTAL EXPENSES	4,015,786	4,088,785	4,285,919	197,134	4,509,387	223,468			
Church Net Revenue (LOSS)	105,274	39,444	583,685	544,241	19,034	(564,651)			
School Net Revenue (LOSS)	(250,311)	(395,594)	(330,093)	65,501	(150,683)	179,410			
PARISH NET REVENUE (LOSS)	(145,037)	(356,150)	253,592	609,742	(131,649)	(385,241)			
	,,,	(===/===/	,	,	,,,	(===/= /=/			

2021 - 2022 Memorial Donations*

During 2021 – 2022 donations were received in memory of the following individuals:

In honor of Rocco & Mary DeCioccio 50th Wedding Anniversary

In Memory Of:

Katherine Dolwiz

Betty Jo Stachler

Mary MacConnell

John R Parker

Bequests:

Lumb (but not deceased)

Lennert

Busse

Boylan

Poire

^{*} Does NOT include Mass intentions, Flower donations with listed memorials (Easter & Christmas), and School Annual Fund.